# Using Enhanced Wage Records to Estimate Minimum Wage Jobs in Oregon

**Evolving Labor Markets: National and Local Perspectives May 17, 2023** 



A three part story...

Oregon's Minimum Wage

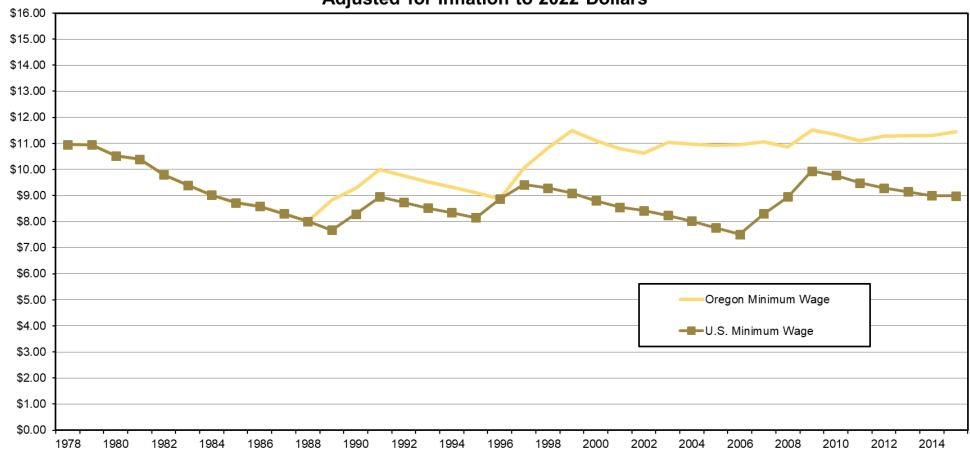
**Counting Minimum Wage Jobs** 

**Estimating Minimum Wage Jobs** 



# Oregon's minimum wage has been higher since 1997

#### Oregon and Federal Minimum Wage, Adjusted for Inflation to 2022 Dollars



Source: Oregon Employment Department, U.S. Bureau of Labor Statistics R-CPI-U-RS



# How Many Minimum Wage Jobs are in Oregon?

Estimates from the Current Population Survey (CPS) for 2021

- Workers at the federal minimum wage of \$7.25 per hour = 0
- Workers below federal minimum wage of \$7.25 per hour = 3,000

	Number of workers (in thousands)				Percent distribution				Percentage of workers paid hourly rates		
	At or below minimum wage		num wage	At or below minimum wage			At or below minimum wage				
	Total paid hourly		At minimum	Below minimum	Total paid hourly		At minimum	Below minimum		At minimum	Below minimum
State	rates	Total	wage	wage	rates	Total	wage	wage	Total	wage	wage
Oregon	1,027	3	0	3	1.3	0.3	0.0	0.4	0.3	0.0	0.3

This makes sense - Oregon's minimum wage is much higher than the federal minimum wage



# Oregon Has Enhanced Wage Records

#### What are wage records?

- Quarterly payroll reported by employers as part of the Unemployment Insurance program
  - Employer data county and industry
  - Employee data SSN, name, wages

#### What is Oregon's wage record enhancement?

• Employers report the number of hours an employee worked each quarter

#### How does it enhance analysis?

We can estimate the hourly wage for every worker

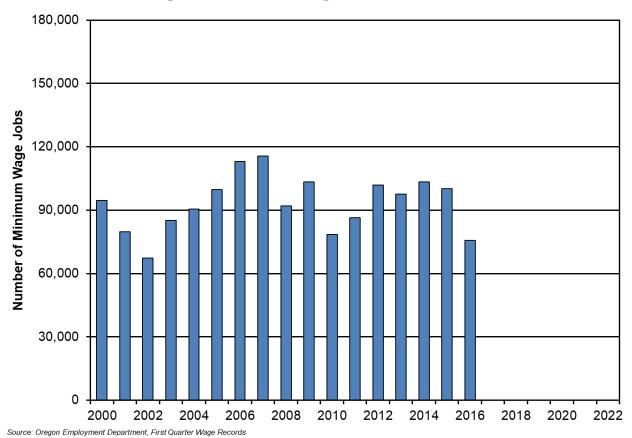
#### What are some of the limitations?

- Limited geographic information (county for 58% of jobs)
- Not reliable for estimating part-time or full-time jobs
- Accuracy of the reporting

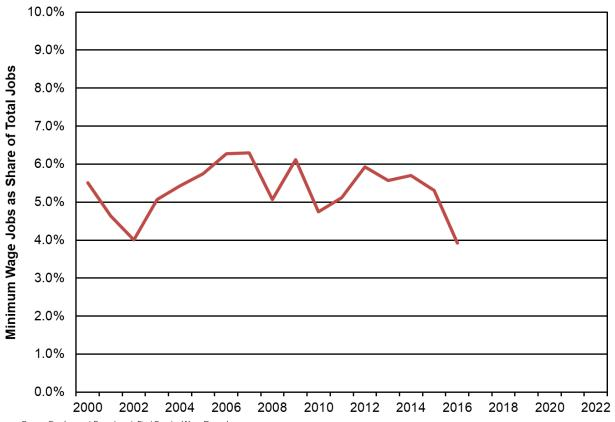


## Counting minimum wage jobs using wage file hours data

#### Oregon Minimum Wage Jobs, 2000 to 2016



#### Oregon Minimum Wage Jobs, 2000 to 2016



# Oregon's Evolving Minimum Wage



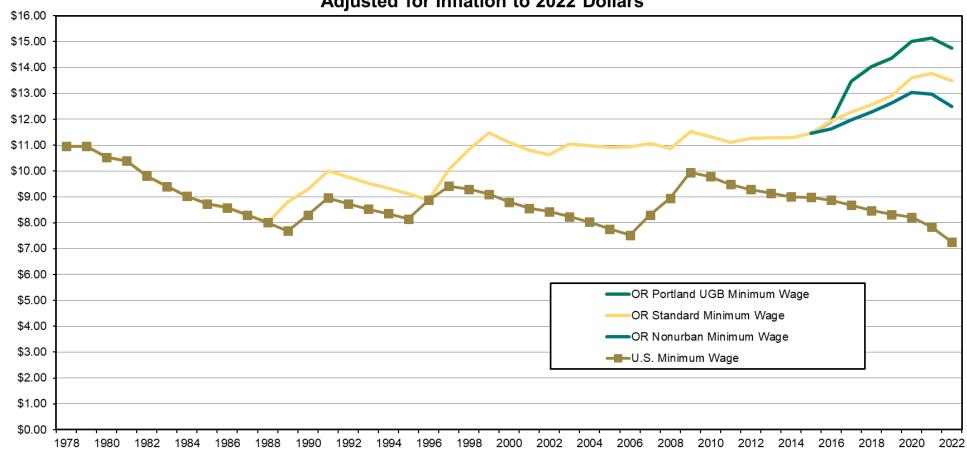
Oregon's minimum wage levels were set by Senate Bill 1532 in 2016. Increased on July 1 each year through 2022.

There are three tiers of minimum. wages based on location of the job.

Increases on July 1 each year based on inflation starting in 2023.

# Three minimum wages in Oregon since 2016

#### Oregon and Federal Minimum Wage, Adjusted for Inflation to 2022 Dollars



Source: Oregon Employment Department, U.S. Bureau of Labor Statistics R-CPI-U-RS



## Enhancing wage records using quarterly QCEW

#### Example for one employer

#### Wage Records

Hourly wage class distribution, assigned to county 900 and one NAICS (retail)

Industry	Minimum Wage	Above Minimum Wage	Total
Retail	5	85	90
% in class	5.6%	94.4%	100%

#### Quarterly Census of Employment and Wages (QCEW)

Total employment in each county (maximum in any month of quarter)

County	Store #	Employment
A - \$15.45	1	25
B - \$14.20	2, 4	49
C - \$13.20	3	14
Total		88

Apply the percent of employment by hourly wage class from the wage records to the count of employment by county from the QCEW records.

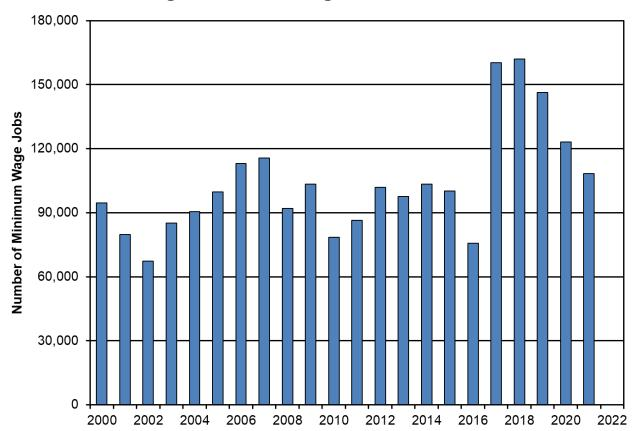
County	Minimum Wage	Above Minimum Wage	Total
A - \$15.45	1	24	25
B - \$14.20	3	46	49
C - \$13.20	1	13	14
Total	5	83	88
% in class	5.6%	94.4%	100%



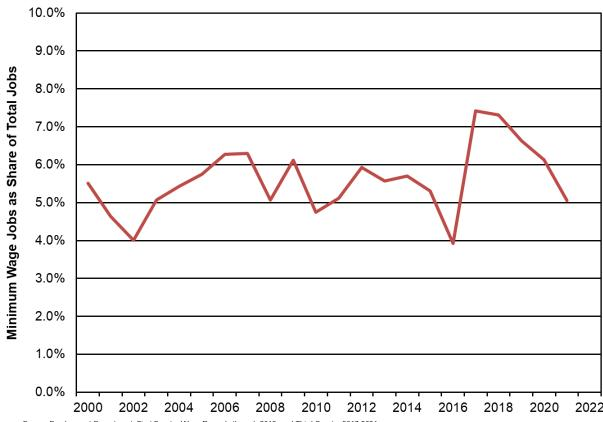
# Minimum wage jobs since 2000

Source: Oregon Employment Department, First Quarter Wage Records through 2016, and Third Quarter 2017-2021

#### Oregon Minimum Wage Jobs, 2000 to 2021



#### Oregon Minimum Wage Jobs, 2000 to 2021



Source: Oregon Employment Department, First Quarter Wage Records through 2016, and Third Quarter 2017-2021

# Potential Future Enhancements

#### **DMV Records**

Demographic information from the Department of Motor Vehicles

- Wage record matching based on last 4-digits of SSN and name
  - Date of Birth age of minimum wage workers
  - Gender men and women in minimum wage jobs
- DMV address might help improve the location of minimum wage jobs

#### **Other**

Wish to add establishment location to wage file records



# **Thank You!**

Minimum wage estimates were developed by Barbara Peniston (retired) and are continued by Beth Dyer.

Nick Beleiciks, Deputy Director for Research Nick.J.Beleiciks@employ.oregon.gov

Sign up for the latest workforce and economic research <a href="https://www.qualityinfo.org/subscribe">www.qualityinfo.org/subscribe</a>

Follow us on Twitter @OED Research

